# Impression Fiberglass

COLLECTION®



Fiberglass exterior captures the finest wood grain texture with less maintenance than natural wood.

The Genuine. The Original.





Impression Fiberglass Collection® Model 7800 doors have been magnificently engineered with an artfully molded wood grain fiberglass surface concealing durable steel construction.




Image above: Horizontal Raised Panel (982), 8' high, Red Oak stain with horizontal windows Cover image: Vertical Long Panel (983), 7' high, Clay finish

# Door Designs

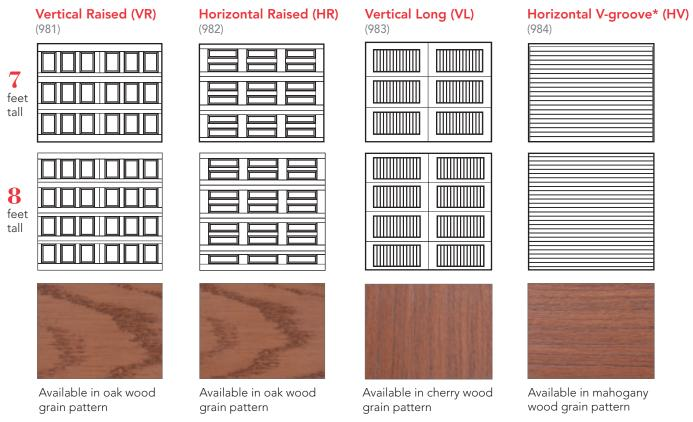
Select your door panel style and color



## Choose a panel style

#### Note:

Previous model numbers and panel styles are noted in parentheses in gray.



<sup>\*</sup> Doors over 9' wide have a vertical seam added for support

### voors over 7 wide have a vertical seam added for suppor

## Choose a color

Actual colors may vary from brochure due to fluctuations in the printing process. Always request a color sample from your Overhead Door™ Distributor for accurate color matching before ordering your door.




White



Green



Cherry



Gray



Mahogany



Clay



Honduran Mahogany



Walnut



Natural Oak



Red Oak

## Impression Fiberglass collection®

## Decorative Accents

Customize your door with windows

## Choose a window style

Windows below are for a 9' wide door and shown with Red Oak finish. See your Overhead Door™ Distributor for other options.

For Vertical Raised panel



For Horizontal Raised and Horizontal V-groove panel



#### For Vertical Long panel (Arched top):



Plain Window Arched



16 Window Arched



#### For Horizontal V-groove panel



Below are two examples of 18' wide double car arched windows. See website for complete selection.







24 Window Double Arched

#### For Vertical Long panel (Square top):



Plain Window Square



8 Window Square



16 Window Square

6 Window Square

20 Window Arched

6 Window Arched



12 Window Square



20 Window Square

#### Optional window placement for all models:






Windows may be arranged vertically or horizontally. Up to 50% of the door can include windows. Windows placed in the bottom section of the door must have DSB 1/8" tempered or 1/2" insulated glass.

### Choose a glass type













**Gray Tint** 

Green Tint

Insulated option available for Horizontal and Vertical Raised Panels. Obscure glass not available on Vertical Long Panels. Actual glass may vary from brochure photos due to fluctuations in the printing process. Check with your Overhead Door™ Distributor to view a glass sample.

See website for complete line of decorative hardware.



## Choose your opener



Be sure to ask about our complete line of Overhead Door® garage door openers. Powerful, quiet and durable, these garage door openers are designed for performance, safety and convenience. Your Overhead Door™ Distributor will help you choose the opener that best suits your door and preferences.

## Impression Fiberglass collection $^{\circ}$

## Built Better from the Inside Out

Door construction

The Impression Fiberglass Collection® Model 7800 offers a variety of styles that capture the beauty of natural wood without the maintenance.



Foamed-in-place polyurethane insulation with an R-value\* of 7.6 helps control costly heat loss and gain. This type of insulation can diminish street noise and provides for quieter door operation.



**Fiberglass exterior -** the beauty of wood with less maintenance.



Designed with award-winning safety and technology features including pinch-resistant door panels.



Factory installed powder coated hardware ensures proper alignment and smoother operation with a clean interior appearance.



**Bulb-type bottom weather seal** guards against wind and rain while providing a cushion when closing.

#### High cycle spring option

Choose a 25,000 cycle spring for more than twice the life of a standard torsion spring.

\*Overhead Door Corporation uses a calculated door section R-value for our insulated doors.

To prevent fading on exterior, water based, satin finish clear coat should be applied every 1-3 years, depending on environment. Please refer to the owner manual and Field Painting & Finishing document on **overheaddoor.com**.

Wind load and custom options available upon request.



#### Transform Your Home with the DoorView® Visualization Tool.

Go to overheaddoor.com to try our online interactive software tool that lets you visualize what your home would look like with a new Overhead Door™ garage door. Contact your local Overhead Door™ Distributor for more information and to receive a quote.





#### The Genuine. The Original.

Since 1921, Overhead Door Corporation has not only raised the standards of excellence for the industry – we've created them. We created the first sectional garage door in 1921 and the first electric garage door opener in 1926.

Today, our network of over 400 Overhead Door™ Distributors are still leading the way with innovative solutions and unmatched installation, service and support. So look for the Red Ribbon. It's your guarantee that you're getting the genuine, the original Overhead Door™ products and services.

SOLD AND DISTRIBUTED BY:

















2501 S. State Hwy. 121 Bus., Suite 200, Lewisville, TX 75067 1-800-929-DOOR • sales@overheaddoor.com overheaddoor.com